

HS.430

TECHNICAL DATA

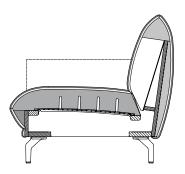




SPECIFICATIONS

Modern, decorative modular range in pointed cushion design

- I Slender pointed cushions on the seat, backrest and side sections
- I The end armchair with upholstered seat with high backrest and additional backrest tilt function
- I Optional side part adjustable in a number of different positions
- 9 base variations available
- I Scope of: armchair, sofa, sectional sofa, closing chair with fixed footstool, longchair,



Technical data

- I Wooden inner frame
- Spring system: nosag spring
- I Seat cushioning made of polyurethane cold foam, "density": 37 kg/m³
- Backrest cushioning made of polyurethane, "density": 37 kg/m³ quilted with a fleece
- ASS-PSZ with backrest adjustment by means of detent mechanism

Standard leg:

- Aluminium casting leg, painted RAL 7022 Umbra grey
- Steel squared tube leg, painted RAL 7022 Umbra grey
- Steel squared tube leg, painted RAL 9017 traffic black, silk matt

Side element (optionally):

I Combinations of different side elements are not optically recommendable and not possible in case of SOB or SE

The density details stated can vary within a tolerance range of +/-10 %.



HS.430



SPEZIFIKATIONEN

Order notes

Please indicate on order:

- I Adjustable side element available against surcharge
- Choice of seat height: 41 or 44 cm

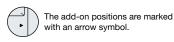
Instead of standard leg the following leg option can be chosen against surcharge:

- Aluminium casting leg, polished
- Steel squared tube leg, polished chrome
- Steel round tube angled leg, polished chrome
- Wooden leg in natural oak H98
- Wooden leg in dark oak H70
- Wooden leg in American walnut H81



HS.430

RANGE OVERVIEW





Armchair sized:: 85 cm

Top view



ASO 430



SE 430

Sofa in three sizes: 166, 186 and 206 cm

Top view



SOB 430/166



SOB 430/186



SOB 430/206

Sectional sofa in three sizes: 153, 173 and 193 cm

Top view



ASO 430/153 le



ASO 430/153 ri



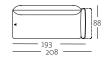
ASO 430/173 le



ASO 430/173 ri

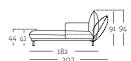


ASO 430/193 le



ASO 430/193 ri

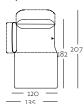
Side view



ASS-PSZ-RV 430

Closing chair with fixed footstool (backrest adjustable) ${\sf sized:120\ cm}$

Top view





ASS-PSZ 430/120 le

ASS-PSZ 430/120 ri

Upholstered bench

element:: 93 cm

Top view



PB 430/93

Footstool: 72 cm

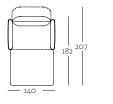
Top view

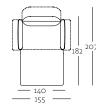


HCK 430/72

Longchair (with adjustable back) sized: 140 cm

Top view

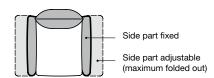




LC-RV 430/140

LC-RV 430/140 STV

Key

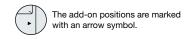








Range overview



Back cushion mat sized: 91 x 63 cm

Side view	Front view	Top view			
63 1	91 —	—91— 14			
DLIV MA 420/01 v 62					

RUK-MA 430/91 x 63

Adjustable back cushion mat sized: 72 x 76 cm

Side view	Front view	Top view	
4363			
76 11	76 —72—	——————————————————————————————————————	

RUK-MA-V 430/72 x 76

Upholstered cushion in two sizes: 54x27 and 40x40 cm

Side view	Front view	Top view	Side view	Front view	Top view
① 27 	27 -54-	— 113 - 54 -	13 13	40	□ I ₁₃ -40-
POK-L 430/54 x 27		POK 430/40 x	40		

POK-L 430/54 x 27

Cushion sized: 60 x 60 cm

Side view	Front view	Top view
60 1	-60-	——————————————————————————————————————

KI 430/60 x 60





LEG OPTION

Standard feet



Casting leg Aluminium, painted, RAL 7022 Umbra grey



Squared tube leg Steel, painted, RAL 7022 Umbra grey



Squared tube leg Steel, painted, RAL 9017 traffic black, silk matt

Instead of the standard feet, the following feet can be selected for an additional charge:



Casting leg
Aluminium, polished



Squared tube leg Steel, polished chrome



Round tube angled leg Steel, polished chrome



Wooden leg Natural oak, H98



Wooden leg Dark oak, H70



Wooden leg American walnut, H81





hülsta-werke Hüls GmbH & Co. KG Karl-Hüls-Str. 1 D-48703 Stadtlohn Tel. +49 (0) 2563 86-0 Fax +49 (0) 2563 86-1417 www.huelsta-sofa.com

Design and concept legally protected, subject to error, subject to alterations in colour and material in line with technological progress.